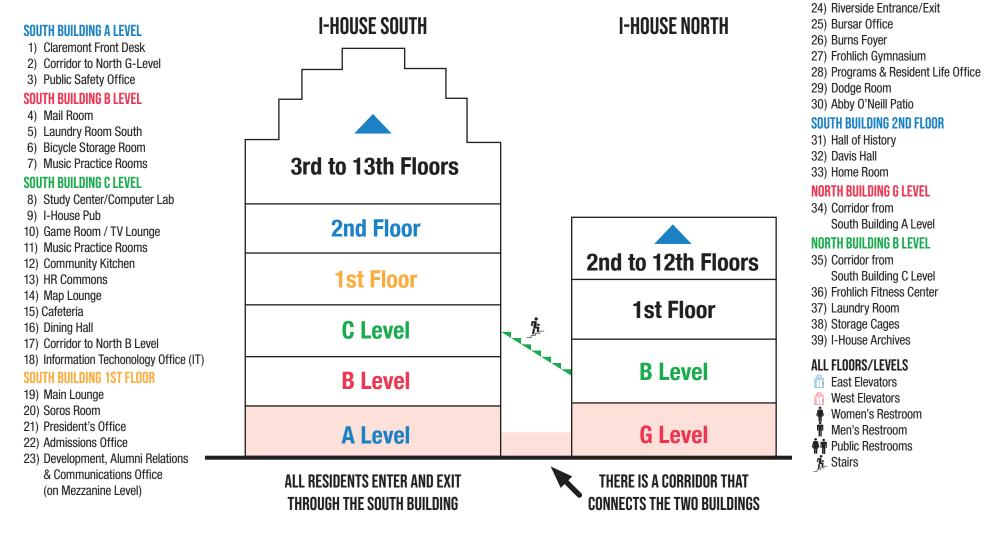
INTRO TO I-HOUSE FLOOR PLANS

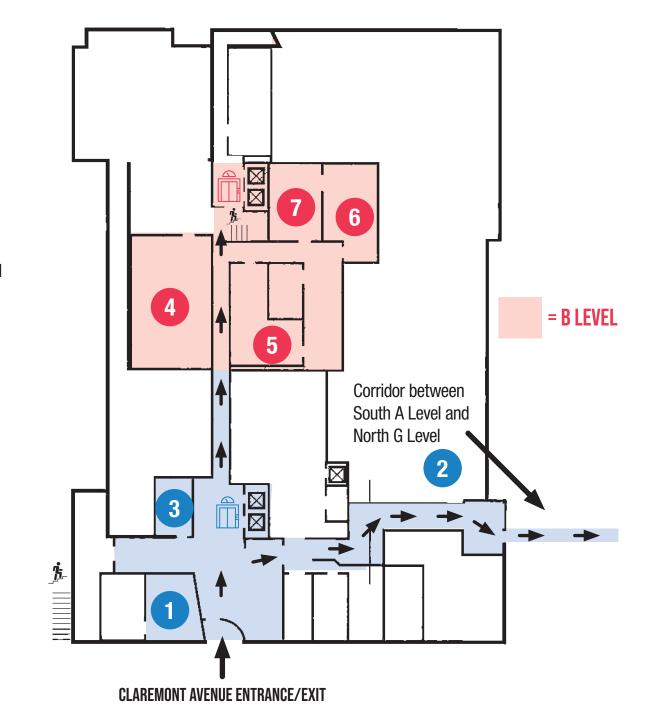
International House is comprised of two separate buildings, I-House South and I-House North, which have two connecting points highlighted below. This cross-section shows I-House South and I-House North from Claremont Avenue (easternmost side of the two buildings).



DIRECTIONS TO I-HOUSE NORTH FROM I-HOUSE SOUTH

From the Claremont Lobby on the A Level, follow the passageway to I-House North (G Level). At the end of the passageway, take the elevators to your floor. The two buildings are also connected from the C Level of I-House South to the B Level of I-House North (shown in green).

I-HOUSE SOUTH: A & B LEVELS



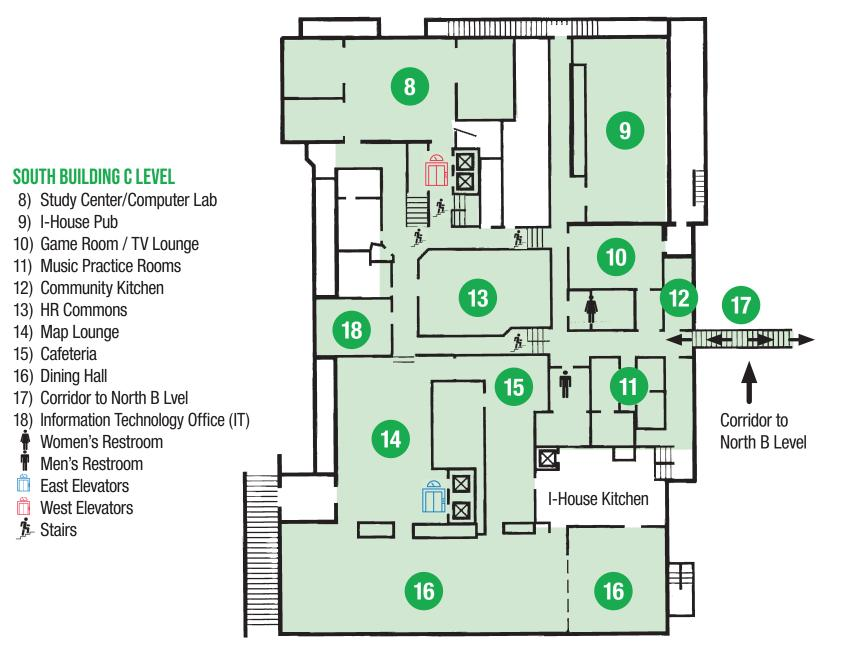
SOUTH BUILDING A LEVEL

- 1) Claremont Front Desk
- 2) Corridor to North G-Level
- 3) Public Safety Office
- East Elevators
- _**∄** Stairs

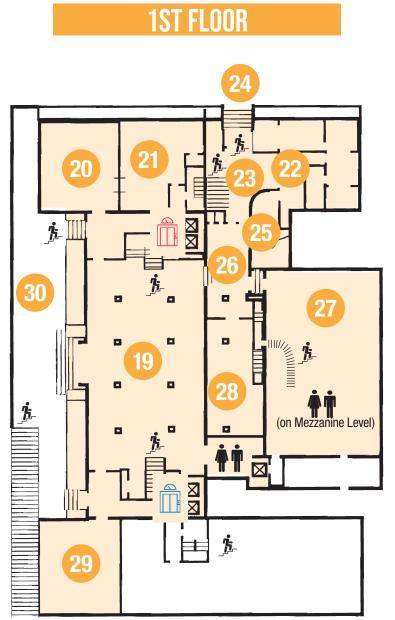
SOUTH BUILDING B LEVEL

- 4) Mail Room
- 5) Laundry Room South
- 6) Bicycle Storage Room
- 7) Music Practice Rooms
- West Elevators

I-HOUSE SOUTH: C LEVEL



I-HOUSE SOUTH: 1ST & 2ND FLOORS



SOUTH BUILDING 1ST FLOOR

- 19) Main Lounge
- 20) Soros Room
- 21) President's Office
- 22) Admissions Office
- 23) Development, Alumni Relations & Communications Office (on Mezzanine Level)
- 24) Riverside Entrance/Exit
- 25) Bursar Office
- 26) Burns Foyer
- 27) Frohlich Gymnasium
- 28) Programs & Resident Life Office
- 29) Dodge Room
- 30) Abby O'Neill Patio
- **Public Restrooms**
- East Elevators
- ĥ West Elevators
- **ħ**₋ Stairs

SOUTH BUILDING 2ND FLOOR

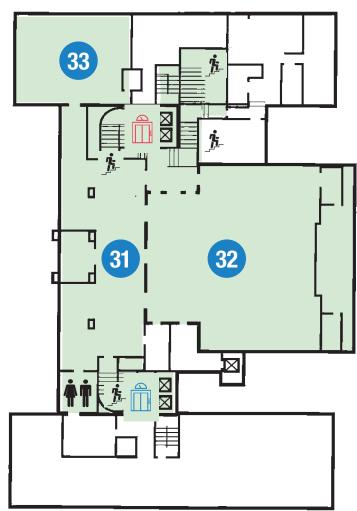
- 31) Hall of History
- 32) Davis Hall
- 33) Home Room
- **East Elevators**
- ĥ West Elevators
- **Public Restrooms**



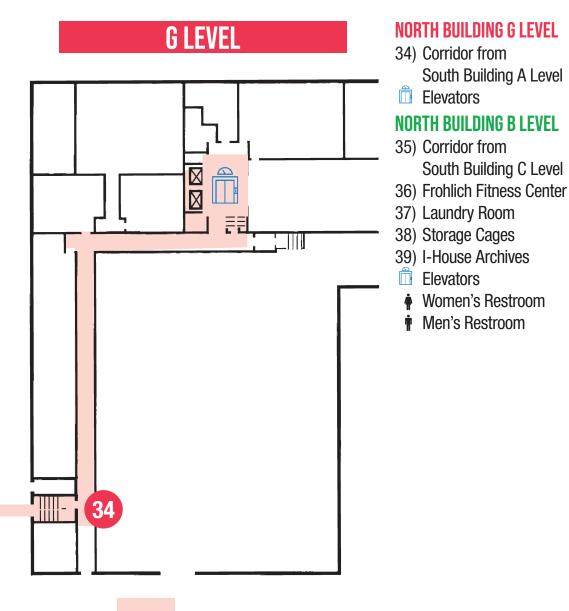
∄₋ Stairs



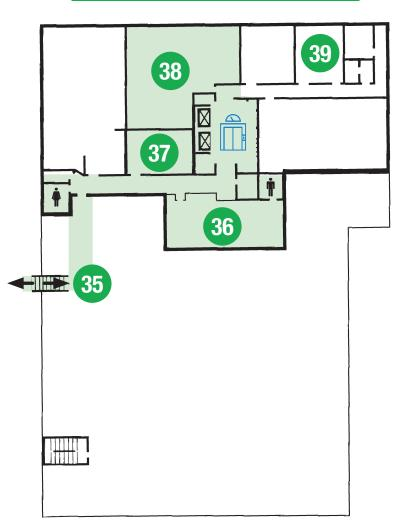
2ND FLOOR



I-HOUSE NORTH: **G & B** LEVELS



B LEVEL



= OPEN TO RESIDENTS

= OPEN TO RESIDENTS